

Monthly Economic Statistics



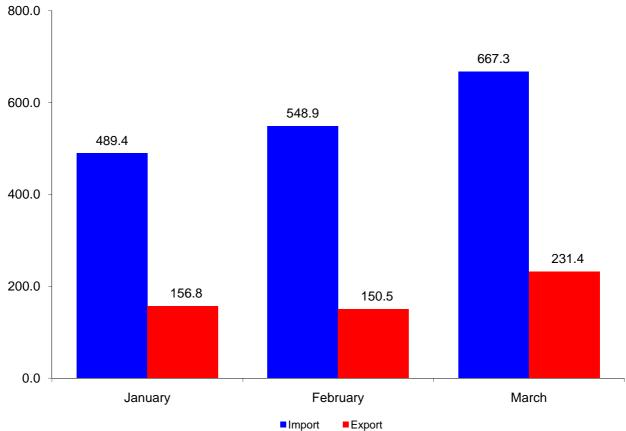
March 2012

Indicators of price statistics

Indicator	Y-o-Y	M-o-M
Consumer Price Index (CPI)	97.8	99.8
Producer Price Index (PPI) on the industrial goods	100.6	97.6

Indicators of external merchandise trade statistics in January-March, 2012

Indicator	Mil. US dollars	Change (y-o-y, %)
Exports of goods (FOB)	538.8	15.8
Imports of goods (CIF)	1 705.6	16.9
External merchandise trade turnover	2 244.3	16.6



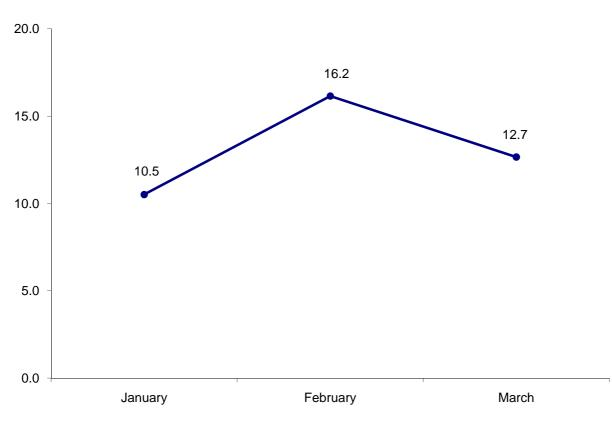
External merchandise trade

(mil. US dollars)

www.geostat.ge

Indicators of business statistics

	March
Number of currently registered enterprises (unit)	4 049
Change of currently registered enterprises number (y-o-y, %)	-13.5
Value Added Tax (VAT) payers' turnover (mil. GEL)	3 351.1
Growth of VAT payers' turnover (y-o-y, %)	12.7



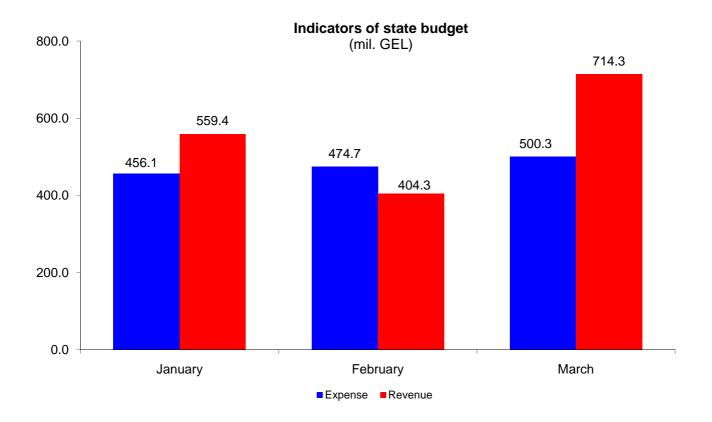
Growth of VAT payers' turnover (y-o-y, %)

Source: Ministry of Finance of Georgia.

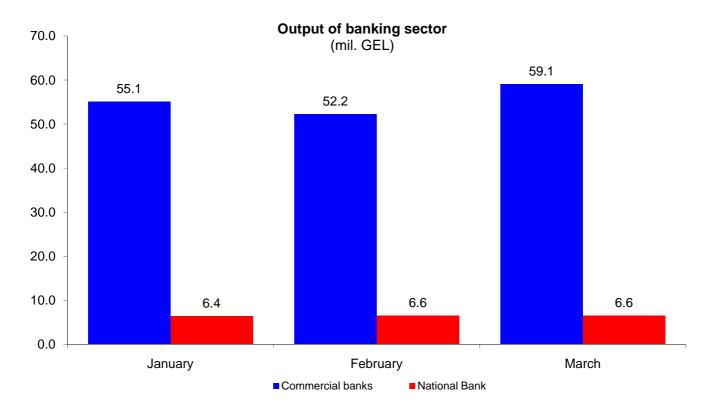
Rapid estimations of economic growth

	Economic growth (%)
January	6.1
February	7.3
March	4.8
Avarage of I quarter	6.0

Rapid estimations of economic growth (%)



Source: Ministry of Finance of Georgia.



Source: National Bank of Georgia.

Note: Preliminary data subject to revisions.