



GEOSTAT

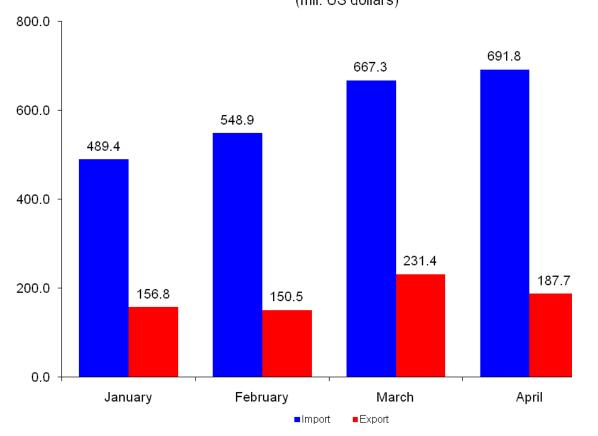
April 2012

Indicators of price statistics

Indicator	Y-o-Y	M-o-M
Consumer Price Index (CPI)	97.9	100.0
Producer Price Index (PPI) on the industrial goods	101.3	101.0

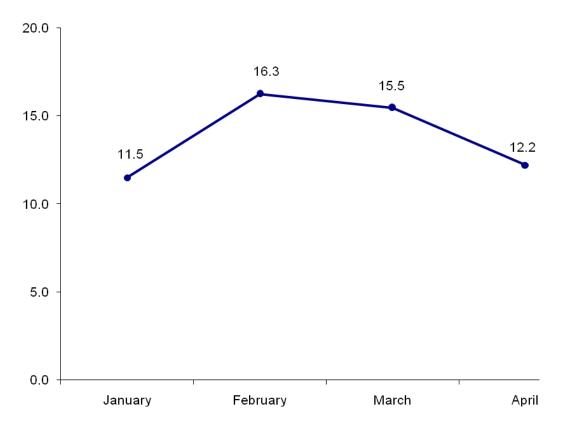
Indicators of external merchandise trade statistics in January-April, 2012

Indicator	Mil. US dollars	Change (y-o-y, %)
Exports of goods (FOB)	726.5	10.6
Imports of goods (CIF)	2 397.4	20.5
External merchandise trade turnover	3 123.9	18.0



External merchandise trade (mil. US dollars)

	April
Number of currently registered enterprises (unit)	3 987
Change of currently registered enterprises number (y-o-y, %)	11.2
Value Added Tax (VAT) payers' turnover (mil. GEL)	3 350.4
Growth of VAT payers' turnover (y-o-y, %)	12.2

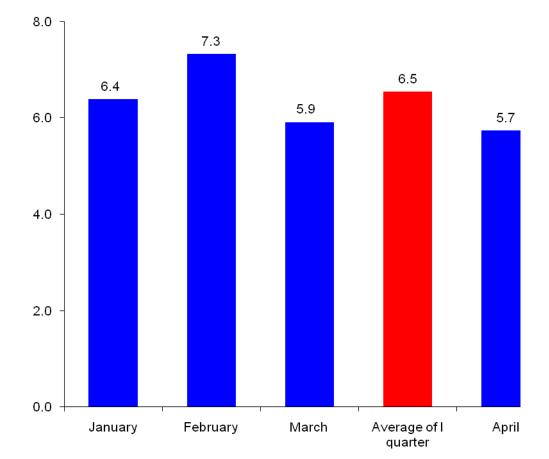


Growth of VAT payers' turnover (y-o-y, %)

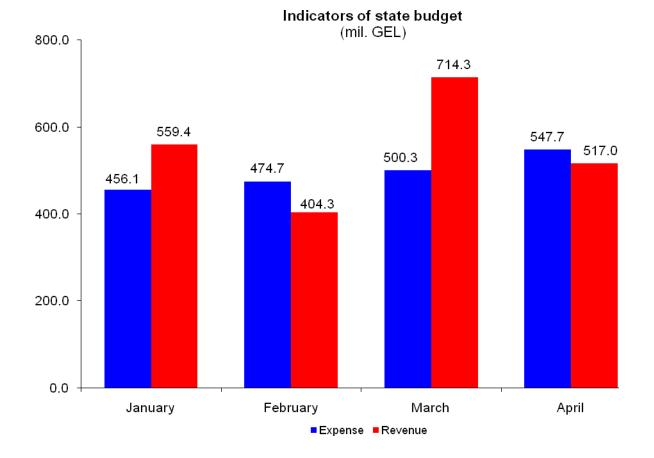
Source: Ministry of Finance of Georgia.

Rapid estimations of economic growth

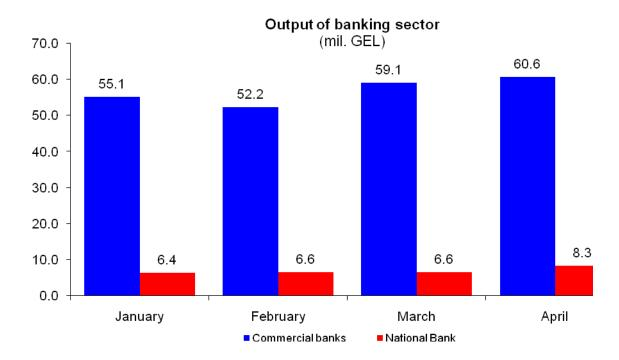
	Economic growth (%)
January	6.4
February	7.3
March	5.9
Average of I quarter	6.5
April	5.7



Rapid estimations of economic growth (%)



Source: Ministry of Finance of Georgia.



Source: National Bank of Georgia.

Note: Preliminary data subject to revisions.