

# National Statistics Office of Georgia

# SURVEY OF POSTAL AND COURIER ACTIVITIES OF ENTERPRISES IN 2018

-----

.....

30.10.2019 www.geostat.ge



# NATIONAL STATISTICS OFFICE OF GEORGIA

30.10.2019

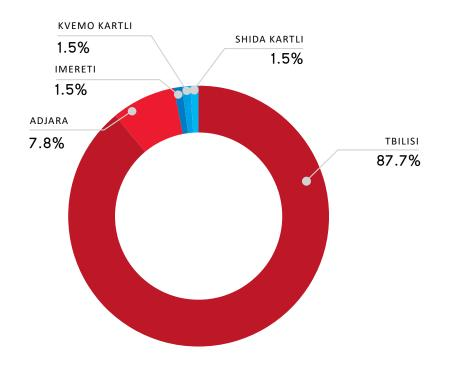
### MAIN RESULTS OF SURVEY OF POSTAL AND COURIER ACTIVITIES OF ENTERPRISES

(2018)

In 2018 in Georgia were 65active economic entities engaged in postal and courier activities, 87.7 percent of which were located in Tbilisi, 7.8 percent – in Adjara region, 1.5 percent –in Imereti region, 1.5 percent–in Kvemo Kartli region and 1.5 percent - in Shida Kartli region.

The figure below shows the distribution of enterprises engaged in postal and courier activities by regions:

Chart № 1	



### DISTRIBUTION OF ACTIVE ENTERPRISES IN GEORGIA, ENGAGED IN POSTAL AND COURIER ACTIVITIES BY REGIONS, IN 2018

In 2018, postal delivery in Georgia was carried out by 178 service centers of enterprises engaged in postal and courier activities, where the annual average number of employees was 3.8 thousand, including 855 couriers and postmen.



## NATIONAL STATISTICS OFFICE OF GEORGIA

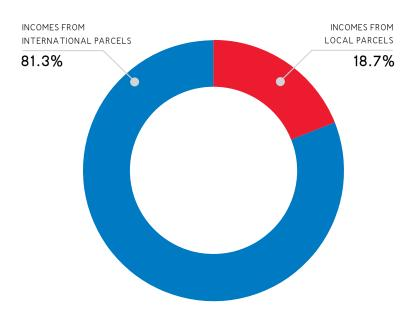
30.10.2019

According to the survey results, incomes of enterprises engaged in postal and courier activities were 95.8 million GEL in 2018. Of this, incomes from international postal-courier services made up77.0 percent, while from local services - 23.0 percent.

36.9 Percent of income of enterprises engaged in postal and courier activates belongs to the category of parcel delivery service, 81.3 percent of which are international parcels and 18.7 percent local parcels.

The figure below shows the structure of incomes of parcel delivery:

#### Chart № 2



### STRUCTURE OF INCOMES FROM PARCEL DELIVERY IN 2018

24.5 percent of income of enterprises engaged in postal and courier activities comes from whiten correspondence, 57.0 percent of which are international deliveries, while rest of 43.0 percent are local.

The figure below shows the structure of incomes of written deliveries:

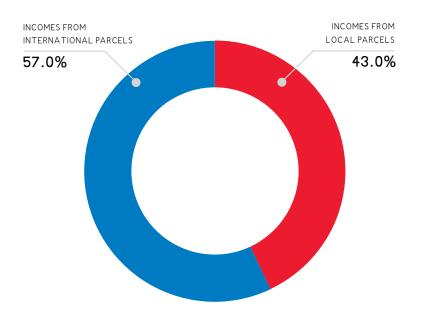


## NATIONAL STATISTICS OFFICE OF GEORGIA

30.10.2019

Chart № 3

#### STRUCTURE OF INCOMES FROM PARCEL DELIVERY IN 2018



6114.2 thousands of correspondences and 2403.7 thousands of parcels were sent by enterprises engaged in postal and courier service during 2018

#### **Contact persons:**

Giorgi Sanadze Tel.: 2 36 72 10 (200), E-mail: gsanadze@geostat.ge Mariam Kavelashvili Tel.: 2 36 72 10 (020), E-mail: mkavelashvili@geostat.ge