

National Statistics Office of Georgia

INDICATORS OF USING INFORMATION AND COMMUNICATION TECHNOLOGIES (ICT) IN HOUSEHOLDS

2020





11.09.2020

INDICATORS OF USING INFORMATION AND COMMUNICATION TECHNOLOGIES (ICT) IN HOUSEHOLDS (2020)

According to the "Survey on Information and Communication Technologies Usage in Households" results of 2020, 83.8 percent of Georgian households have internet access, which is 4.6 percentage points higher compared to the previous year. The share of households with internet access increased by 4.6 percentage points for both urban and rural areas and amounted to 90.7 and 74.5 percent, respectively. The value of this indicator by regions is highest in Tbilisi and in Adjara A.R., 93.5 and 91.9 percent, respectively.

The chart below presents the share of households with internet access by type of settlement and regions, in 2020.

THE SHARE OF HOUSEHOLDS WITH INTERNET ACCESS, 2020

(%)

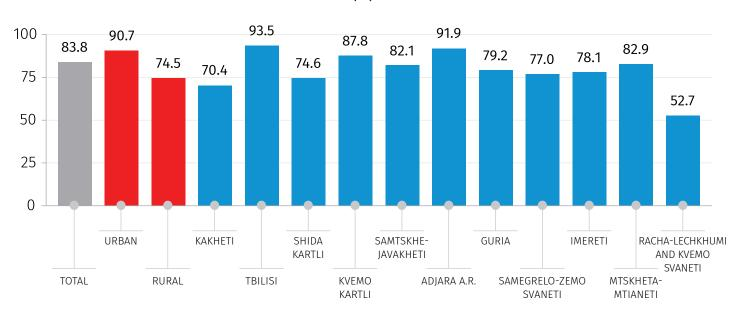


CHART №1



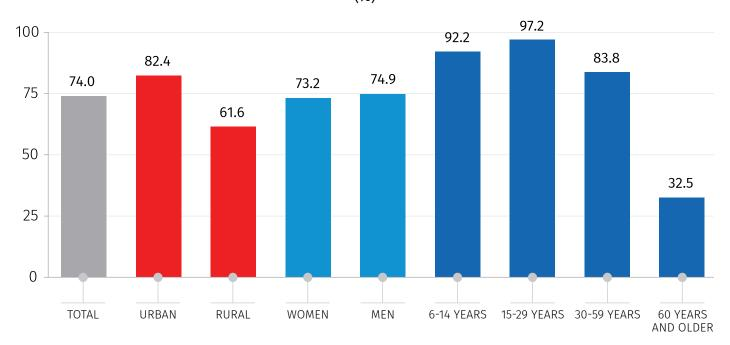
11.09.2020

According to the survey results, 74.0 percent of the population aged 6 years and older has used the internet within the last 3 months, which is 3.4 percentage points higher compared to the same indicator of the previous year. The percentage of this indicator equals to 82.4 percent in urban and 61.6 percent in rural areas. This indicator is 73.2 percent for women and 74.9 percent for men. For different age groups, the indicator is highest among the "15-29" and equals to 97.2 percent.

The chart below presents the share of population aged 6 years and older who used internet within the last 3 months.

CHART Nº2

THE SHARE OF POPULATION AGED 6 YEARS AND OLDER WHO USED INTERNET WITHIN THE LAST 3 MONTHS, 2020 (%)



89.2 percent of the population aged 15 years and older who used internet within the last 3 months, use internet every day or almost every day, 9.4 percent - at least once a week (but not every day), and 1.4 percent more rarely.



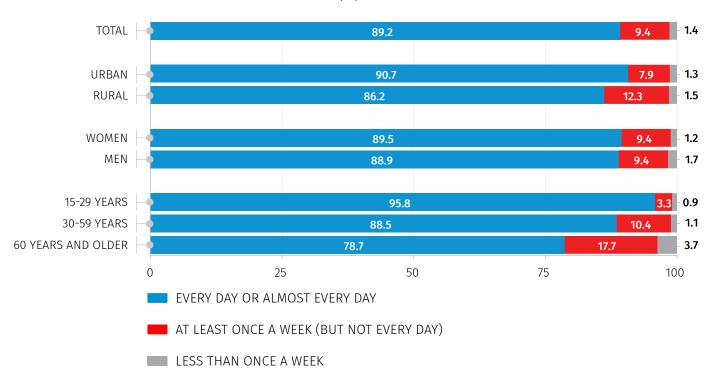
11.09.2020

The chart below presents the distribution of the population aged 15 years and older who used internet within the last 3 months, by the frequency of internet use.

CHART №3

DISTRIBUTION OF THE POPULATION AGED 15 YEARS AND OLDER BY THE FREQUENCY OF INTERNET USE, 2020

(%)



According to the survey results, among the population aged 15 years and older, who used internet within the last 3 months, the main reasons for using internet are: participating in social networks (95.2%), telephoning over the internet/video calls over the internet (86.1%), reading online news/newspapers/magazines (54.9%), seeking health-related information (51.4%), sending/receiving e-mails (47.6%), finding information about goods and services (38.5%), internet banking (34.7%), downloading software or applications (other than games software) (17.9%) and looking for a job or sending/submitting a job application (14.2%).

The chart below presents percentage of 15 years and older population, who used internet within the last 3 months, by the main purpose of Internet use.

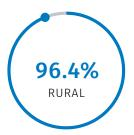
11.09.2020

CHART №4

PARTICIPATING IN SOCIAL NETWORKS, 2020



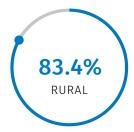




TELEPHONING /VIDEO CALLS OVER THE INTERNET, 2020



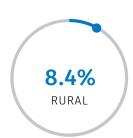




LOOKING FOR A JOB OR SENDING/SUBMITTING A JOB APPLICATION, 2020







DOWNLOADING SOFTWARE OR APLICATIONS (OTHER THAN GAMES SOFTWARE), 2020









11.09.2020

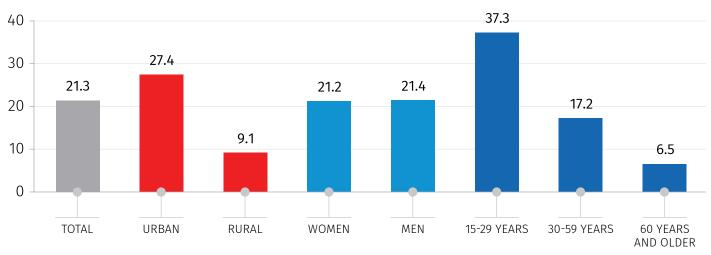
21.3 percent of population aged 15 years and older, who used internet within the last 3 months, have purchased or ordered goods or services. This figure varies by type of settlement - in urban areas - 27.4 percent and in rural areas - 9.1 percent. The values, by gender, are close to each other (21.2% for women, 21.4% for men), but differ among age groups: 37.3 percent in "15-29", 17.2 percent in "30-59" and 6.5 percent in "60 years and older".

The chart below presents the share of internet users aged 15 years and older, who purchased or ordered goods or services online within the last 12 months.

CHART №5

SHARE OF INTERNET USERS AGED 15 YEARS AND OLDER WHO PURCHASED OR ORDERED GOODS OR SERVICES ONLINE WITHIN THE LAST 12 MONTHS, 2020

(%)



94.7 percent of internet users aged 15 years and older, who used internet within the last 3 months, have used a mobile device (mobile phone, laptop, tablet, etc.) to connect to the wireless Internet. This indicator is 95.6 percent for women and 93.6 percent - for men. Among the age groups, the highest value is observed for the population "15-29" (97.6%).

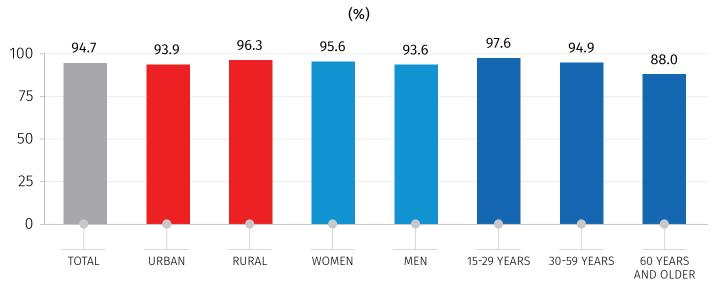
The chart below presents share of population 15 years and older, who used mobile devices to access wireless internet, in 2020.



11.09.2020

CHART №6

SHARE OF POPULATION 15 YEARS AND OLDER, WHO USED MOBILE DEVICES TO ACCESS WIRELESS INTERNET, 2020



According to the survey results, 61.8 percent of households have a computer. The value of this indicator was 76.0 percent in urban areas and 42.4 percent in rural areas. Among the regions, the highest value was observed in Tbilisi and Ajara AR, 81.4 percent and 69.6 percent, respectively.

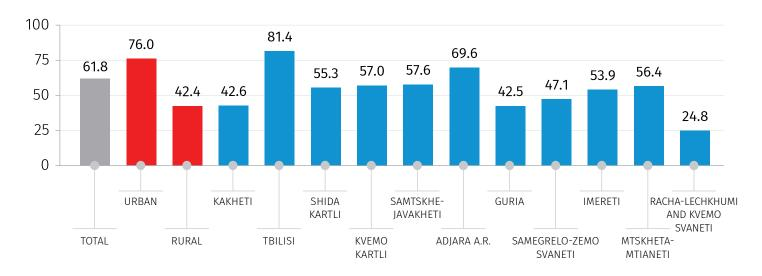
The chart below presents the share of households with computer access by type of settlement and regions, in 2020.



11.09.2020

CHART Nº7

SHARE OF HOUSEHOLDS WITH COMPUTER ACCESS, 2020 (%)



60.7 percent of the population aged 6 years and older have used a computer in the last 3 months. The values of indicator differ by type of settlement - 72.8 percent in urban and 42.6 percent in rural areas. This indicator is 59.6 percent for women and 61.8 percent for men. Among the age groups, the highest share of computer users is in the population of "6-14" and equals to 85.9 percent.

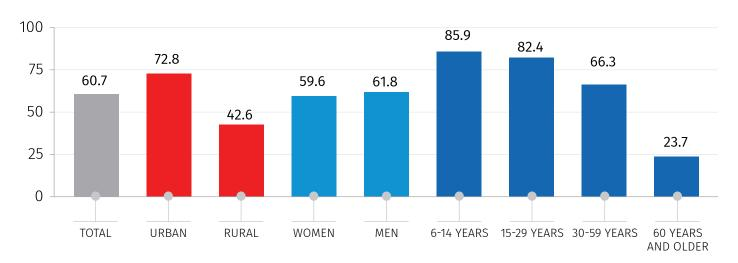
The chart below presents the share of the population who used computer within the last 3 months.



11.09.2020

CHART №8

SHARE OF THE POPULATION AGED 6 YEARS AND OLDER WHO USED COMPUTER WITHIN THE LAST 3 MONTHS, 2020 (%)



80.6 percent of the population aged 15 years and older, who used computer within the last 3 months, use computer every day or almost every day, 12.8 percent - at least once a week (but not every day) and 6.6 percent more rarely.

The chart below presents the distribution of the population aged 15 years and older, who used computer within the last 3 months, by the frequency of computer use.



11.09.2020

CHART №9

DISTRIBUTION OF THE POPULATION AGED 15 YEARS AND OLDER BY THE FREQUENCY OF COMPUTER USE, 2020

(%)



According to the survey results, 86.5 percent of the population aged 6 years and older owns a mobile phone, which is 1.7 percentage points higher than the previous year. This indicator increased by 2.3 percentage points in urban and by 0.8 percentage points in rural areas and amounted to 91.1 percent and 79.7 percent, respectively.

The chart below presents the share of population aged 6 years and older, who own a mobile phone in 2020.

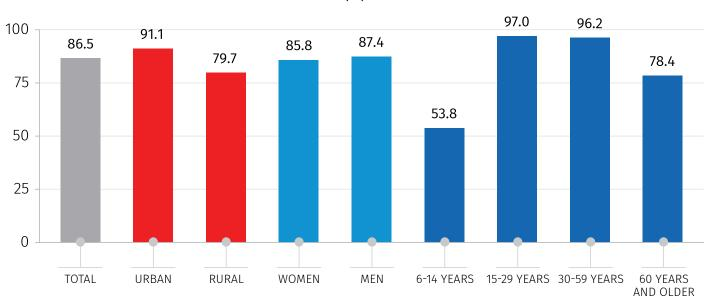


11.09.2020

CHART №10

SHARE OF THE POPULATION AGED 6 YEARS AND OLDER WHO OWN A MOBILE PHONE, 2020

(%)



NOTES:

- Data was collected in July 2020;
- The discrepancy between the totals and the sum in some cases can be explained by using rounded data.

CONTACT PERSONS:

Vasil Tsakadze, Tel.: 2 36 72 10 (600), E-mail: vtsakadze@geostat.ge

Mariam Kavelashvili, Tel.: 2 36 72 10 (020), E-mail: mkavelashvili@geostat.ge

