

National Statistics Office of Georgia

INDICATORS OF THE LABOUR FORCE (EMPLOYMENT AND UNEMPLOYMENT)

2021
I QUARTER





20.05.2021

INDICATORS OF THE LABOUR FORCE (EMPLOYMENT AND UNEMPLOYMENT)

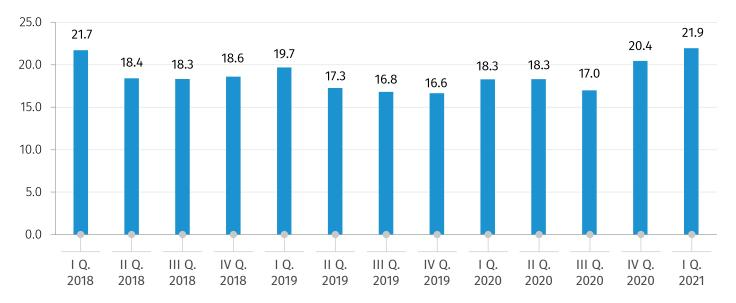
I QUARTER, 2021 YEAR

In the I quarter of 2021 the unemployment rate in Georgia increased by 3.7 percentage points compared to the corresponding period of the previous year and equaled 21.9 percent.

The chart below presents the unemployment rate by quarters of 2018-2021 years.

CHART №1

UNEMPLOYMENT RATE IN GEORGIA





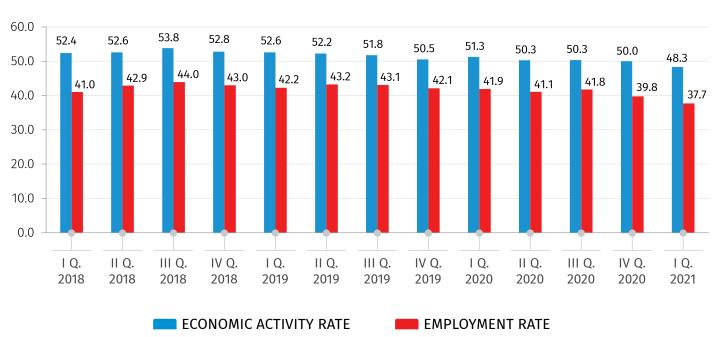
20.05.2021

In the I quarter of 2021 labour force (economically active population) constituted 48.3 percent of the working age population (population aged 15 and older), which is 3.0 percentage points less than that was to the corresponding period of the previous year, while employment rate decreased by 4.2 percentage points and equaled to 37.7 percent. The Labour force participation rate (economic activity rate) in urban settlements decreased by 2.3 percentage point, while that decreased by 3.8 percentage points in rural settlements. The employment rate decreased in urban settlements by 4.9 percentage points and by 3.3 percentage points in rural settlements.

The chart below presents the labour force participation rate (economic activity rate) and employment rates by quarters of 2018-2021 years.

CHART Nº2

LABOUR FORCE PARTICIPATION RATE AND EMPLOYMENT RATE





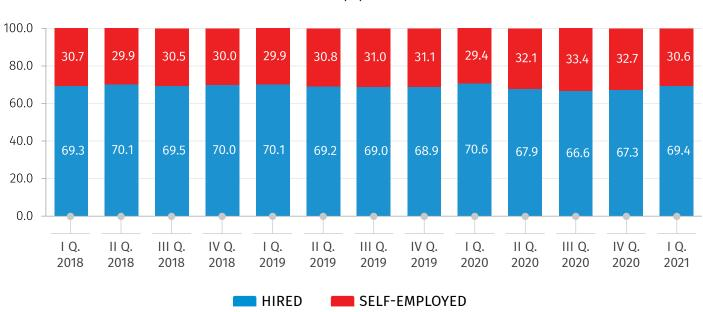
20.05.2021

In the I quarter of 2021, the share of hired employees was 69.4 percent among employed persons that decreased by 1.2 percentage points compared to the corresponding period of the previous year.

The chart below presents the distribution of employed by status in employment for 2018-2021 years.

CHART Nº3

DISTRIBUTION OF EMPLOYED BY STATUS IN EMPLOYMENT





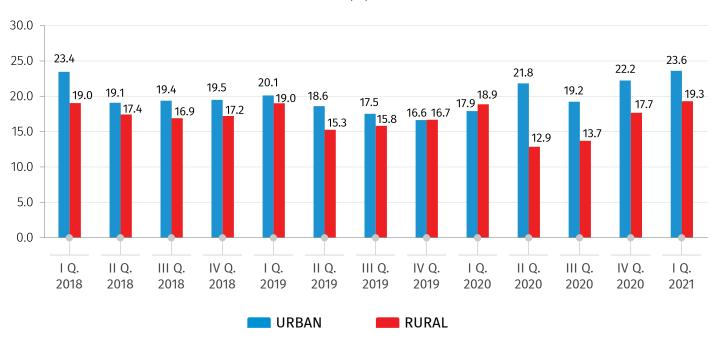
20.05.2021

In the I quarter of 2021, the unemployment rate in urban settlements increased by 5.7 percentage points compared to the corresponding period of the previous year, while in rural settlements that increased by 0.4 percentage points.

The chart below presents the unemployment rate by urban-rural areas and quarters of 2018-2021 years.

CHART Nº4

UNEMPLOYMENT RATE BY URBAN-RURAL AREAS





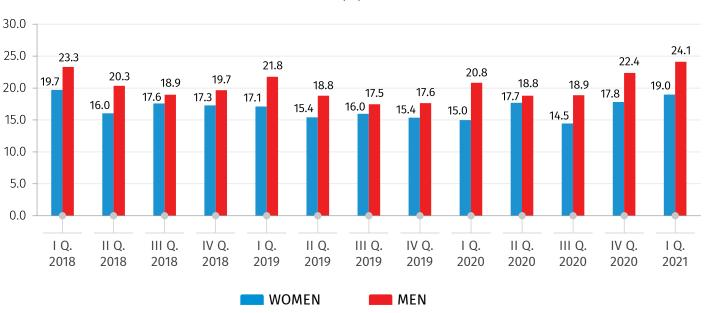
20.05.2021

Traditionally, the unemployment rate is higher for men than for women. In the I quarter of 2021, compared to the corresponding period of the previous year this indicator increased for women by 4.0 percentage points, while it increased by 3.3 percentage points for men.

The chart below presents the unemployment rate by sex and quarters of 2018-2021 years.

CHART Nº5

UNEMPLOYMENT RATE BY SEX





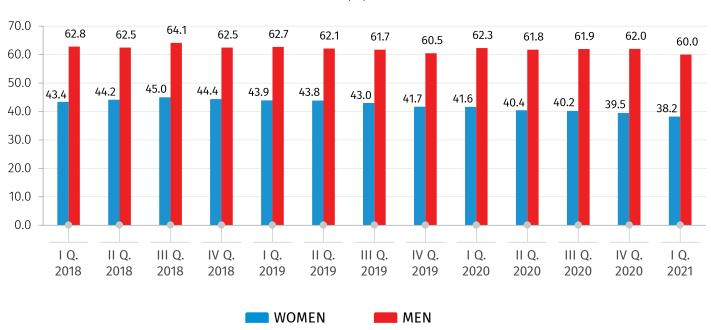
20.05.2021

The labour force participation rate (activity rate) is higher for men than for women. In the I quarter of 2021 the indicator for women was 38.2 percent and for men – 60.0 percent. The labour force participation rate (activity rate) for women decreased by 3.5, while that decreased by 2.3 percentage points for men, compared to the corresponding period of the previous year.

The chart below presents the labor force participation rate (economic activity rate) by sex and quarters of 2018-2021 years.

CHART Nº6

LABOUR FORCE PARTICIPATION RATE BY SEX





20.05.2021

In the I Quarter of 2021 the employment rate for women as well as for men decreased by 4.5 and 3.8 percentage points, respectively compared to the corresponding period of the previous year.

The chart below illustrates the employment rate by sex and quarters of 2018-2021 years.

CHART Nº7

EMPLOYMENT RATE BY SEX

(%)



CONTACT PERSONS:

Vasil Tsakadze, Tel.: (+995 32) 236 72 10 (600), E-mail: vtsakadze@geostat.ge
Mariam Kavelasvili. Tel.: (+995 32) 236 72 10 (020), E-mail: mkavelashvili@geostat.ge

