

INDICATORS OF THE LABOUR FORCE





19.08.2022

INDICATORS OF THE LABOUR FORCE (EMPLOYMENT AND UNEMPLOYMENT)

II QUARTER, 2022 YEAR

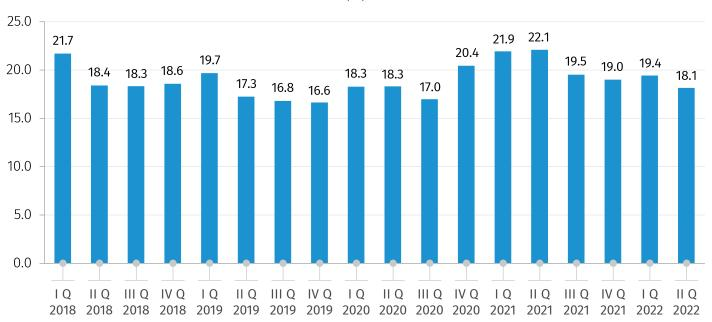
In the II quarter of 2022, the unemployment rate in Georgia decreased by 4.0 percentage points compared to the corresponding period of the previous year and equaled 18.1 percent.

The chart below presents the unemployment rate by quarters of 2018-2022 years.

CHART Nº1

UNEMPLOYMENT RATE IN GEORGIA

(%)



In the second quarter of 2022, compared to the corresponding period of the previous year, the number of hired employed increased by 36.2 thousand persons (4.4%) and reached 867.9 thousand, while the number of self-employed increased by 19.4 thousand (5.1%) and equaled to 401.2 thousand. In the same period, the number of unemployed decreased by 63.0 thousand (18.3%) and equaled to 281.6 thousand.

In the second quarter of 2022, compared to the previous quarter, the number of hired employed increased by 50.2 thousand persons (6.1%), the number of self-employed increased by 18.9 thousand (4.9%), and the number of unemployed decreased by 8.1 thousand (2.8%).



19.08.2022

In the II quarter of 2022, the labour force participation rate (share of the labour force in the total population aged 15 and older) increased by 0.1 percentage points compared to the corresponding period of the previous year and became 51.5 percent, while the employment rate increased by 2.1 percentage points and amounted to 42.2 percent. The Labour force participation rate in urban settlements decreased by 1.6 percentage points, while it increased by 2.3 percentage points in rural settlements compared to the previous year. The employment rate increased in urban settlements (by 0.9 percentage points) as well as in rural areas (by 3.7 percentage points) and equaled 42.8 and 41.4 percent, respectively.

The chart below presents the labour force participation rate and employment rate by quarters of 2018-2022 years.

CHART Nº2

LABOUR FORCE PARTICIPATION RATE AND EMPLOYMENT RATE





19.08.2022

In the II quarter of 2022, the share of hired employees among employed persons was 68.4 percent, which is 0.1 percentage points lower than the previous year's corresponding period.

The chart below presents the distribution of employed by status in employment for 2018-2022 years.

CHART №3

DISTRIBUTION OF EMPLOYED BY STATUS IN EMPLOYMENT





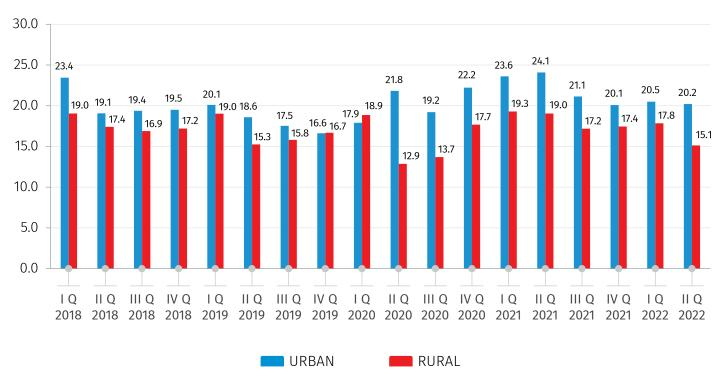
19.08.2022

In the II quarter of 2022, the unemployment rate decreased in urban as well as in rural settlements by 3.9 percentage points, compared to the corresponding period of the previous year.

The chart below presents the unemployment rate in urban-rural areas and quarters of 2018-2022 years.

CHART Nº4

UNEMPLOYMENT RATE BY URBAN-RURAL AREAS





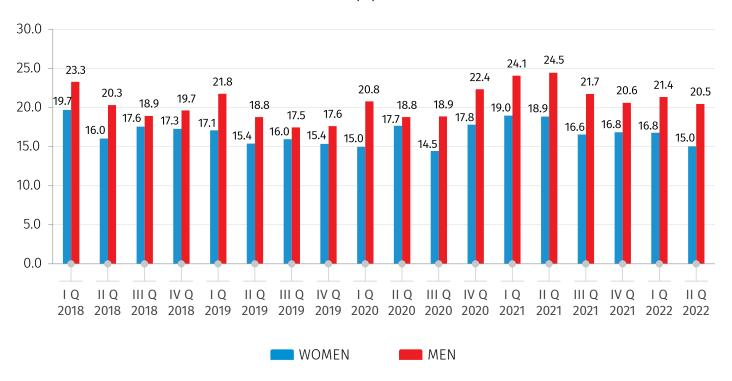
19.08.2022

Traditionally, the unemployment rate is higher for men than for women. In the II quarter of 2022, compared to the corresponding period of the previous year, this indicator decreased for women by 3.8 percentage points, while it decreased by 4.0 percentage points for men.

The chart below presents the unemployment rate by sex and quarters of 2018-2022 years.

CHART №5

UNEMPLOYMENT RATE BY SEX





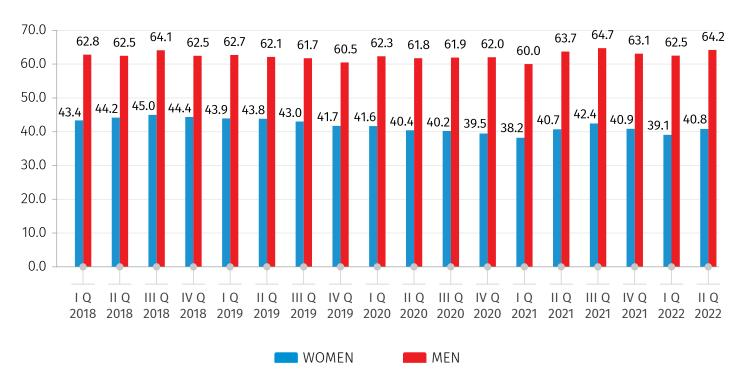
19.08.2022

The labour force participation rate is higher for men than for women. In the II quarter of 2022, the indicator for women was 40.8 percent and for men – 64.2 percent. The labour force participation rate for women increased by 0.1 percentage points, while for men it increased by 0.5 percentage points, compared to the corresponding period of the previous year.

The chart below presents the labour force participation rate by sex and quarters of 2018-2022 years.

CHART №6

LABOUR FORCE PARTICIPATION RATE BY SEX





19.08.2022

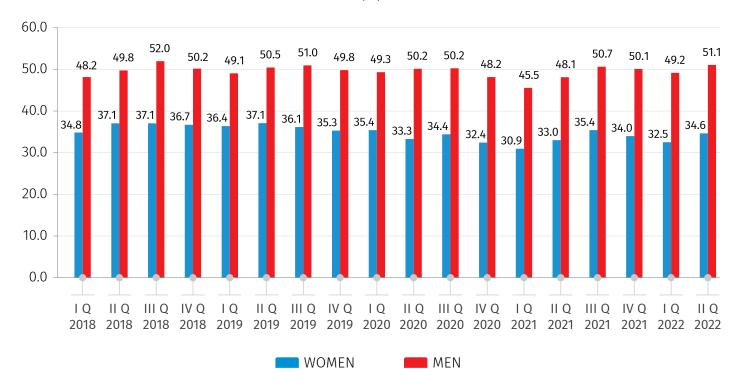
In the II quarter of 2022, the employment rate for women as well as for men increased by 1.6 and 2.9 percentage points, respectively compared to the corresponding period of the previous year.

The chart below illustrates the employment rate by sex and quarters of 2018-2022 years.

CHART Nº7

EMPLOYMENT RATE BY SEX

(%)



CONTACT PERSONS:

Vasil Tsakadze, Tel.: (+995 32) 236 72 10 (600), E-mail: vtsakadze@geostat.ge
Mariam Kavelasvili. Tel.: (+995 32) 236 72 10 (020), E-mail: mkavelashvili@geostat.ge

