

AIR TRANSPORT STATISTICS OF GEORGIA

(2023 II QUARTER)





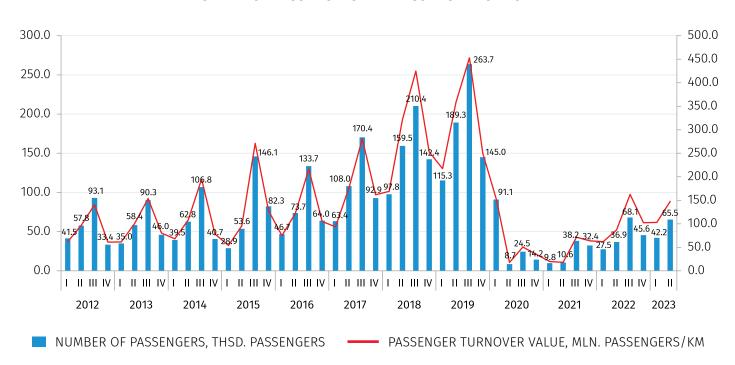
18.08.2023

MAIN INDICATORS OF AIR TRANSPORT

(2023 II QUARTER)

In the second quarter of 2023, 65.5 thousand passengers is transported by air companies of Georgia and the passenger turnover value amounted 147.6 million passenger-kilometers. In the mentioned period, the number of passengers increased by 77.5 percent, and the passenger turnover value increased by 69.5 percent compared to the corresponding period of the previous year.

NUMBER OF PASSENGERS AND PASSENGER TURNOVER



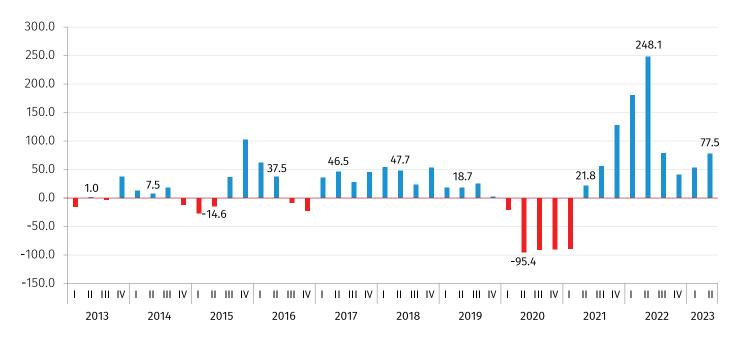
The chart below shows the percentage change in the number of passengers transported by air companies of Georgia compared to the corresponding period of the previous year:



18.08.2023

PERCENTAGE CHANGE IN THE NUMBER OF PASSENGERS COMPARED TO THE CORRESPONDING PERIOD OF THE PREVIOUS YEAR

(%)



In the second quarter of 2023, 10.3 thousand tons of freight was transported by air companies of Georgia and the freight turnover amounted to 16.7 million. ton-kilometer. In the mentioned period, the freight volume (92.9 percent) and the freight turnover (93.9 percent) decreased compared to the corresponding period of the previous year.

FREIGHT VOLUME AND FREIGHT TURNOVER VALUE

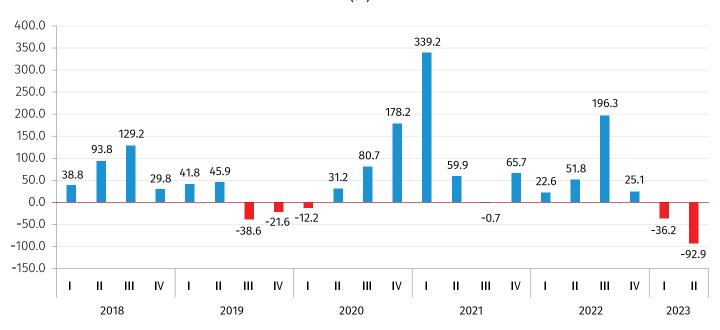




18.08.2023

The chart below shows the percentage change in the freight volume transported by air companies of Georgia compared to the corresponding period of the previous year:

PERCENTAGE CHANGE IN THE VOLUME OF FREIGHT TRANSPORTED BY AIR (%)

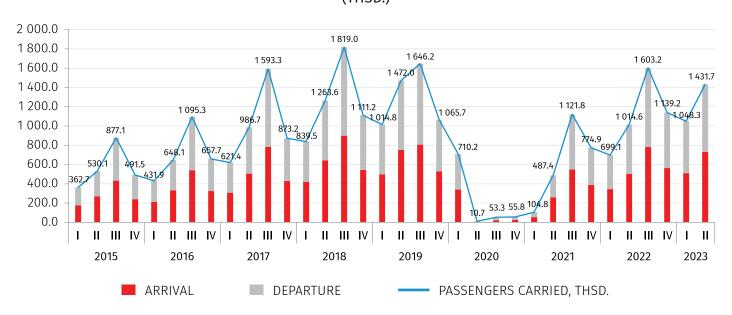


In the second quarter of 2023, the number of passengers carried in the airports of Georgia increased by 41.1 percents compared to the same period of the previous year and amounted 1431.7 thousand persons. In the same period, 731.8 thousand passengers (45.1 percent more than the corresponding period of the previous year) arrived to and 699.8 thousand passengers (37.2 percent more than the corresponding period of the previous year) departed from the airports of Georgia.



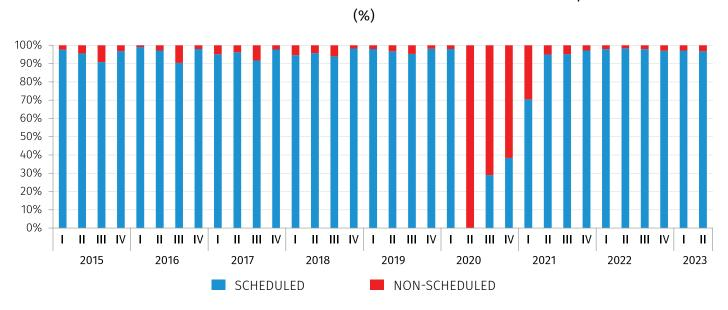
18.08.2023

PASSENGERS CARRIED IN AIRPORT OF GEORGIA, (THSD.)



In the second quarter of 2023, the largest share of passengers carried in airports of Georgia, in particular 96.7 percent, comes from sheduled flights.

PERCENTAGE DISTRIBUTION OF PASSENGER BY FLIGHT CATEGORY,



In the second quarter of 2023 the number of passenger flights from Georgian airports increased by 32.6 percent compared to the corresponding period of the previous year and amounted to 6.1 thousands.



18.08.2023

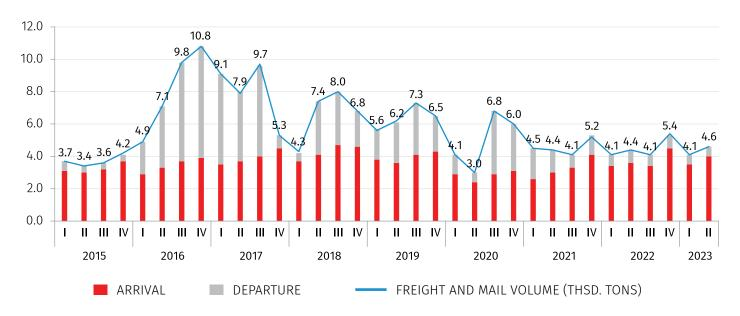
NUMBER OF PASSENGER FLIGHTS,

(THSD.)



In the second quarter of 2023, in airports of Georgia volume of freight carried amounted 4.6 thousand tons, of which 87.0 percent was arrived freight and 13.0 percent was departured freight.

FREIGHT AND MAIL CARRIED IN AIRPORTS OF GEORGIA, (THSD. TONS)

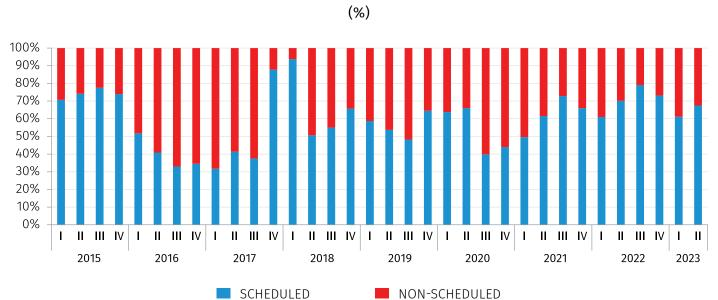




18.08.2023

The chart below shows the distribution of freight volume carried in Georgian airports by flight categories.

PERCENTAGE DISTRIBUTION OF FREIGHT VOLUME BY FLIGHT CATEGORIES,



In the second quarter of 2023, 0.2 thousand freight flights were carried out in the airports of Georgia, which is 54.5 percent less than the same indicator of the corresponding period of previous year.

National Statistics Office of Georgia

CONTACT PERSONS:

Tinatin Ksovreli, Tel.: 2 36 72 10 (217), E-mail: tksovreli@geostat.ge

Mariam Kavelashvili, Tel.: 2 36 72 10 (020), E-mail: mkavelashvili@geostat.ge

