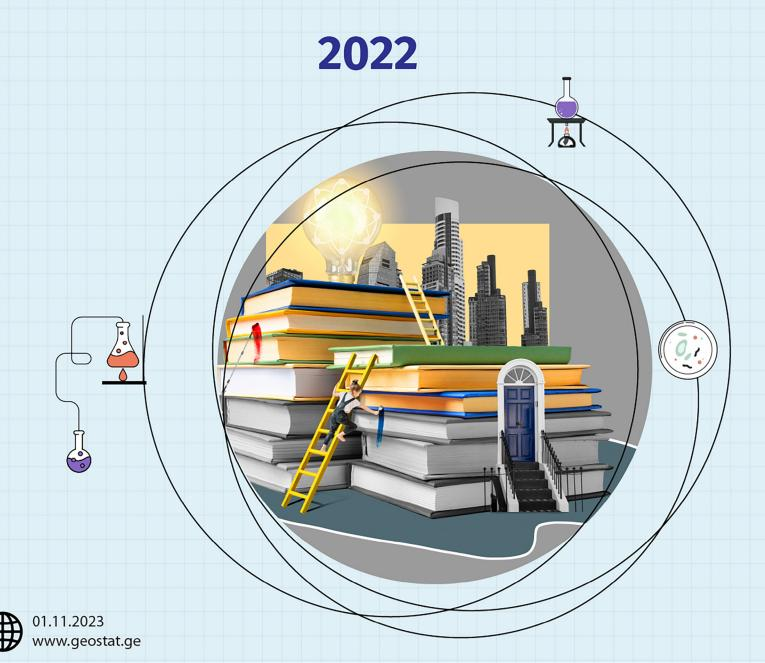


SURVEY OF RESEARCH AND DEVELOPMENT IN HIGHER EDUCATION INSTITUTIONS AND IN SCIENTIFIC INSTITUTIONS





01.11.2023

SURVEY OF RESEARCH AND DEVELOPMENT IN HIGHER EDUCATION INSTITUTIONS AND IN SCIENTIFIC INSTITUTIONS

(2022 YEAR)

In 2022, the Research and Development in Georgia were conducted by 63 Institutions, whose total expenditures on R&D equaled 171.0 Million GEL, compared to the previous year, increased by 13.2 percent.

Number of employees in Research and Development increased by 7.5 percent and amounted to 15 099, of which 12 991 were researchers. 53.9 percent of researchers are women and 46.1 percent are men.

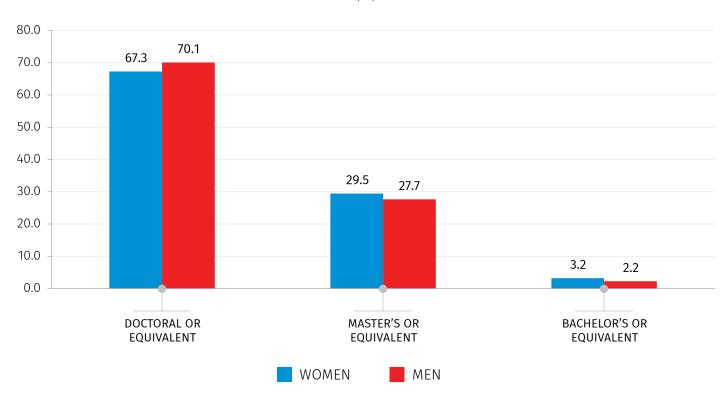
68.6 percent of researchers has doctoral or equivalent degree, 28.6 percent - master's or equivalent degree and 2.8 percent - bachelor's or equivalent.

The chart below presents the distribution of researchers by level of education and sex.

CHART №1

DISTRIBUTION OF RESEARCHERS BY LEVEL OF EDUCATION AND SEX, 2022

(%)





01.11.2023

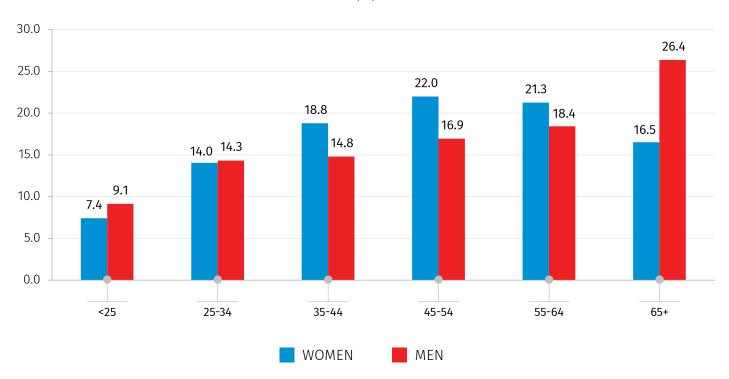
As for the distribution of researchers by age, the highest rate for women falls in the age group of 45-54 years (22.0%), instead of men 65 and higher 26.4%

The chart below presents the distribution of researchers by age groups and sex.

CHART №2

DISTRIBUTION OF RESEARCHERS BY AGE AND SEX, 2022

(%)



The largest part of researchers work in social sciences and their total number amounts to 3 167 (24.4%), while the smallest part of researchers work in agricultural and veterinary fields, where about 472 persons (3.6%) are employed.

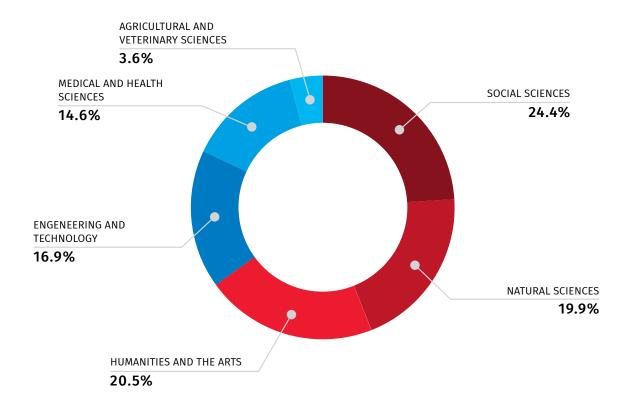
The chart below presents the distribution of researchers by fields of science.



01.11.2023

CHART №3

DISTRIBUTION OF RESEARCHERS BY FIELDS OF SCIENCE, 2022



Source: Ministry of Education and Science of Georgia.

CONTACT PERSONS:

Vasil Tsakadze, Tel.: (+995 32) 236 72 10 (600), E-mail: vtsakadze@geostat.ge Mariam Kavelashvili, Tel.: 2 36 72 10 (020), E-mail: mkavelashvili@geostat.ge

