


# **AGRICULTURE OF GEORGIA 2024 II QUARTER**

(PRELIMINARY DATA ON ANIMAL HUSBANDRY)





16.08.2024

# **AGRICULTURE OF GEORGIA** II QUARTER, 2024

(PRELIMINARY DATA ON ANIMAL HUSBANDRY)

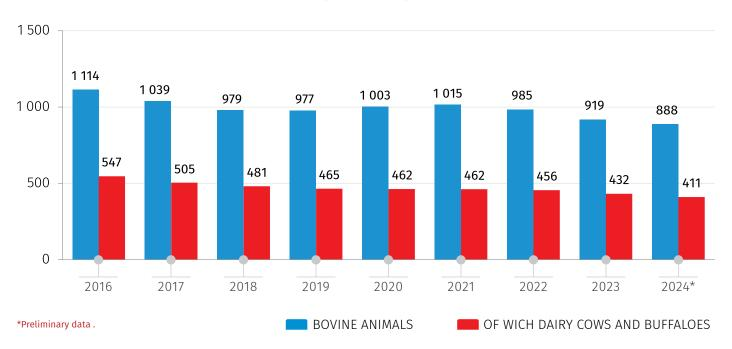
According to the preliminary data, at the end of the II quarter of 2024 the number of bovine animals decreased by 3.4 percent compared to the II quarter of 2023 and reached 887.6 thousand heads. Of which, the total number of dairy cows and buffaloes equaled 410.7 thousand heads, which is 4.9 percent less than the same indicator of the previous year.

The number of pigs equaled 198.1 thousand heads which is 10.9 percent more than the same period of the previous year.

The number of poultry decreased by 3.6 percent compared to the same period of the previous year and equaled 10.4 million heads.

The charts below present the number of bovine animals, pigs and poultry by the end of the II quarter of 2016-2024.

# NUMBER OF BOVINE ANIMALS BY THE END OF THE SECOND QUARTER OF 2016-2024 (THS. HEADS)

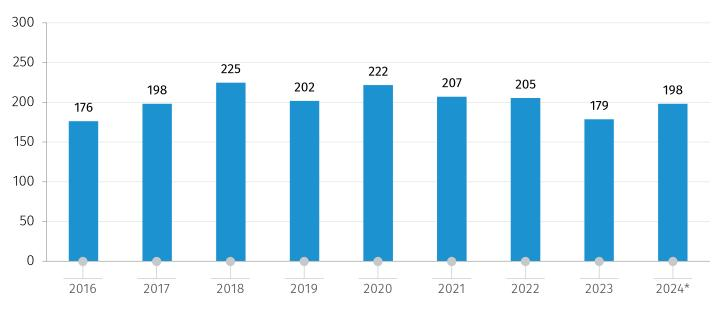




16.08.2024

## NUMBER OF PIGS BY THE END OF THE SECOND QUARTER OF 2016-2024

(THS. HEADS)



\*Preliminary data .

## NUMBER OF POULTRY BY THE END OF THE SECOND QUARTER OF 2016-2024

(THS. HEADS)



\*Preliminary data .



16.08.2024

According to the preliminary data, in the II quarter of 2024 milk production decreased by 8.9 percent compared to the same period of the previous year and amounted to 184.1 million litres.

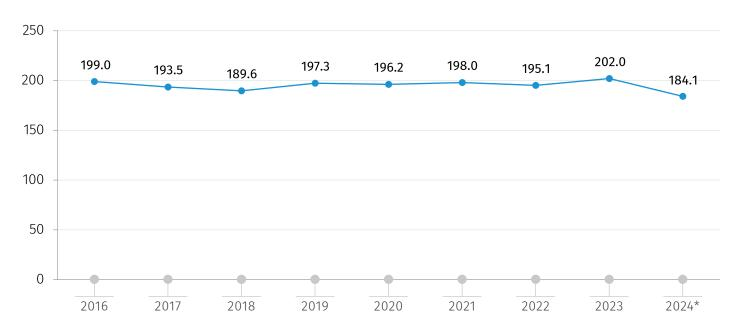
Meat production increased by 11.1 percent from the same period of the previous year and equaled 19.0 thousand tons.

In the II quarter of 2024 egg production amounted to 162.9 million pieces which is 4.5 percent less than in the same period of the previous year.

The diagrams below present the volume of livestock products produced in the II quarter of 2016-2024.

## MILK PRODUCTION IN THE SECOND QUARTER OF 2016-2024

(MILL. LITRES)



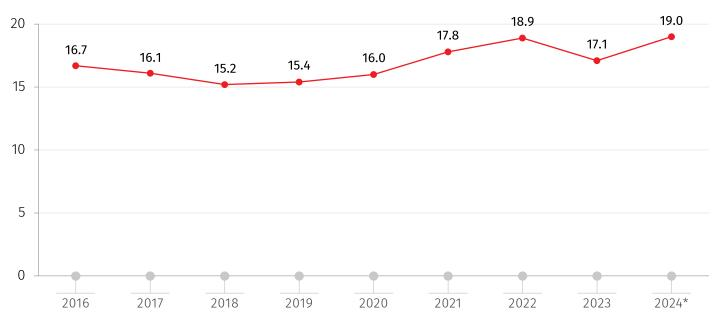
\*Preliminary data .



16.08.2024

## MEAT PRODUCTION IN THE SECOND QUARTER OF 2016-2024

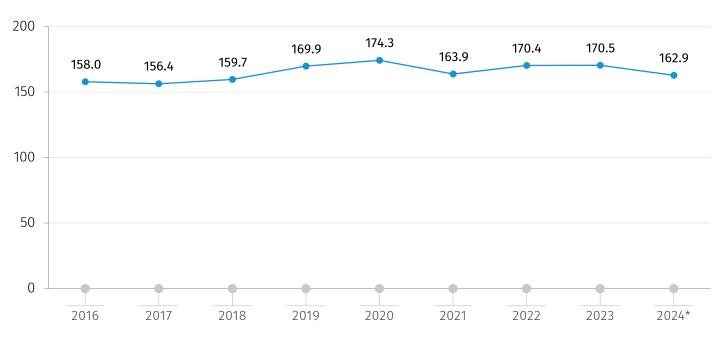
(THS. TONS)



\*Preliminary data .

## EGG PRODUCTION IN THE SECOND QUARTER OF 2016-2024

(MILL. PIECES)



\*Preliminary data .



16.08.2024

The following tables include data of 2023-2024 on the number of livestock and poultry, their export and import data, as well as production of livestock products in quarterly terms.

## NUMBER OF LIVESTOCK AND POULTRY BY THE END OF THE QUARTER IN 2023-2024

(THS. HEADS)

	2023				2024*		
	ΙQ	II Q	III Q	IV Q	ΙQ	II Q	
Bovine Animals	918.4	919.2	859.3	837.7	905.2	887.6	
Of which dairy cows and buffaloes	432.1	431.9	423.7	418.7	414.0	410.7	
Pigs	166.6	178.6	189.7	141.6	155.4	198.1	
Poultry	8 821.6	10 774.9	9 565.3	7 629.3	7 658.5	10 392.0	

<sup>\*</sup>Preliminary data.

## **EXPORT OF LIVESTOCK AND POULTRY IN 2023-2024**

(THS. HEADS)

	2023				2024*		
	ΙQ	II Q	III Q	IV Q	ΙQ	II Q	
Bovine Animals	19.6	44.8	61.8	47.3	7.1	22.0	
Pigs	0.1	0.1	-	-	-	-	
Poultry	3 472.7	3 937.7	3 226.9	4 687.2	2 146.6	3 048.1	

<sup>\*</sup>Preliminary data .

## **IMPORT OF LIVESTOCK AND POULTRY IN 2023-2024**

(THS. HEADS)

	2023				2024*		
	ΙQ	II Q	III Q	IV Q	I Q	II Q	
Bovine Animals	0.9	3.5	9.9	27.2	7.5	4.9	
Pigs	28.3	36.0	44.9	48.2	34.9	38.3	
Poultry	2 431.5	2 455.3	2 151.5	2 502.1	1 869.3	2 304.6	

<sup>\*</sup>Preliminary data.



16.08.2024

#### PRODUCTION OF LIVESTOCK PRODUCTS IN 2023-2024

	2023				2024*		
	ΙQ	II Q	III Q	IV Q	ΙQ	II Q	
Meat (ths. tons)	18.5	17.1	18.4	24.7	18.7	19.0	
Milk (mill. litres)	105.3	202.0	172.2	104.8	112.3	184.1	
Eggs (mill. pieces)	166.8	170.5	153.7	162.1	168.3	162.9	

 $<sup>\</sup>hbox{*Preliminary data}\;.$ 

Source: National Statistics Office of Georgia.

**Explanation of symbols:** 

- Not applicable;

Final data of 2024 will be available on June 16, 2025

#### **CONTACT PERSON:**

George Sanadze, Tel: (+995 32) 2 36 72 10 (500), E-mail: gsanadze@geostat.ge Mariam Kavelashvili, Tel: (+995 32) 2 36 72 10 (020), E-mail: mkavelashvili@geostat.ge

