

INDICATORS OF USING INFORMATION AND COMMUNICATION TECHNOLOGIES (ICT) IN HOUSEHOLDS 2024





02.09.2024

INDICATORS OF USING INFORMATION AND COMMUNICATION TECHNOLOGIES (ICT) IN HOUSEHOLDS

(2024)

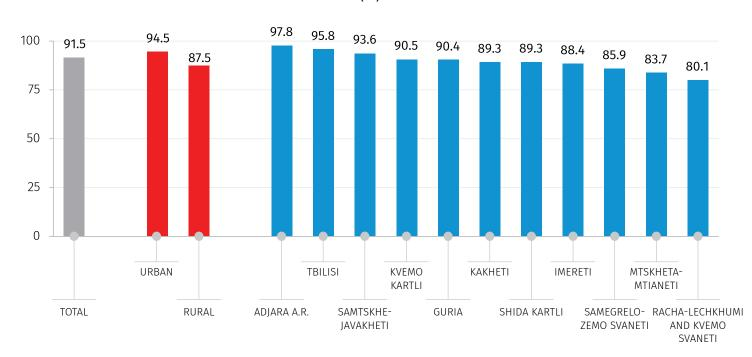
According to the results of 2024 "Survey on Information and Communication Technologies Usage in Households", 91.5 percent of households have internet access, which is 2.6 percentage points higher compared to the previous year. The share of households with internet access increased by 1.4 percentage points for urban and by 4.1 percentage points for rural areas, reaching 94.5 and 87.5 percent, respectively. The highest values for this indicator are in Adjara A.R. and Tbilisi, 97.8 and 95.8 percent, respectively.

The chart below presents the share of households with internet access by type of settlement and regions.

CHART Nº1

THE SHARE OF HOUSEHOLDS WITH INTERNET ACCESS, 2024

(%)





02.09.2024

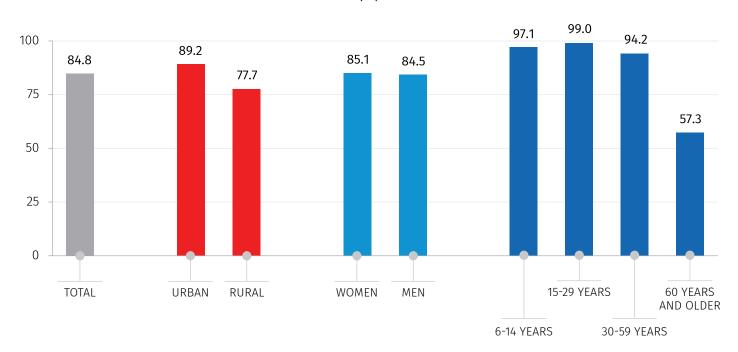
According to the survey results, 84.8 percent of the population aged 6 years and older has used the internet within the last 3 months, an increase of 2.1 percentage points compared to the previous year. The percentage of this indicator equals to 89.2 percent in urban and 77.7 percent in rural areas. This indicator is 85.1 percent for women and 84.5 percent for men. Among different age groups, the indicator is highest in the 15-29 age group, at 99.0 percent.

The chart below presents the share of population aged 6 years and older who used internet within the last 3 months.

CHART Nº2

THE SHARE OF POPULATION AGED 6 YEARS AND OLDER WHO USED INTERNET WITHIN THE LAST 3 MONTHS, 2024

(%)



Among the population aged 15 years and older who have used the internet within the last 3 months, 94.8 percent use the internet every day or almost every day, 4.4 percent use it at least once a week (but not every day), and 0.7 percent use it less frequently (less than once a week).



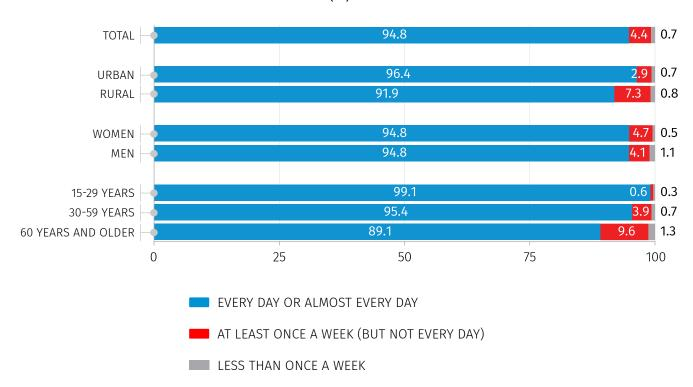
02.09.2024

The chart below presents the distribution of the population aged 15 years and older who used internet within the last 3 months, by the frequency of internet use.

CHART №3

DISTRIBUTION OF THE POPULATION AGED 15 YEARS AND OLDER BY THE FREQUENCY OF INTERNET USE, 2024

(%)



According to the survey results, among the population aged 15 years and older who used internet within the last 3 months, the main reasons for internet use are: telephoning over the internet/video calls over the internet (94.7%), participating in social networks (94.6%), internet banking (50.4%), seeking health-related information (47.2%), reading online news/newspapers/magazines (46.6%), finding information about goods and services (43.1%), sending/receiving e-mails (37.9%), downloading software or applications (other than games software) (15.5%) and looking for a job or sending/submitting a job application (11.8%).

The chart below presents percentage of 15 years and older population, who used internet within the last 3 months, by the purpose of Internet use.

02.09.2024

CHART №4

TELEPHONING / VIDEO CALLS OVER THE INTERNET, 2024



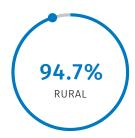




PARTICIPATING IN SOCIAL NETWORKS, 2024



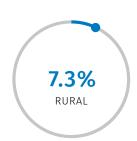




DOWNLOADING SOFTWARE OR APLICATIONS (OTHER THAN GAMES SOFTWARE), 2024







LOOKING FOR A JOB OR SENDING/SUBMITTING A JOB APPLICATION, 2024









02.09.2024

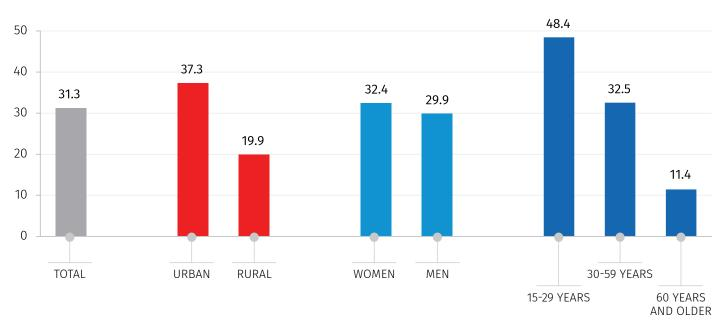
Among the population aged 15 years and older who have used internet within the last 12 months, 31.3 percent have purchased or ordered goods or services. This figure varies by type of settlement: 37.3 percent in urban areas and 19.9 percent in rural areas. By gender, the values are 32.4 percent for women and 29.9 percent for men. The figures also vary by age groups: 48.4 percent for those aged 15-29, 32.5 percent for those aged 30-59, and 11.4 percent for 60 years and older.

The chart below presents the share of internet users aged 15 years and older, who purchased or ordered goods or services online within the last 12 months.

CHART Nº5

SHARE OF INTERNET USERS AGED 15 YEARS AND OLDER WHO PURCHASED OR ORDERED GOODS OR SERVICES ONLINE WITHIN THE LAST 12 MONTHS, 2024

(%)





02.09.2024

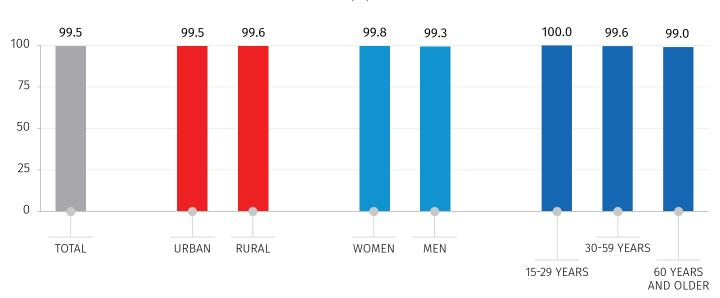
Among internet users aged 15 years and older who have used the internet within the last 3 months, 99.5 percent have used a mobile device (mobile phone, laptop, tablet, etc.) to connect to the wireless Internet. This indicator is 99.8 percent for women and 99.3 percent for men.

The chart below presents share of population 15 years and older, who used mobile devices to access wireless internet.

CHART №6

SHARE OF POPULATION 15 YEARS AND OLDER, WHO USED MOBILE DEVICES TO ACCESS WIRELESS INTERNET, 2024





According to the survey results, 57.6 percent of households have a computer. This indicator is 66.2 percent in urban areas and 45.8 percent in rural areas. Among the regions, the highest values are observed in Adjara A.R. and Tbilisi, at 69.6 percent and 69.4 percent, respectively.

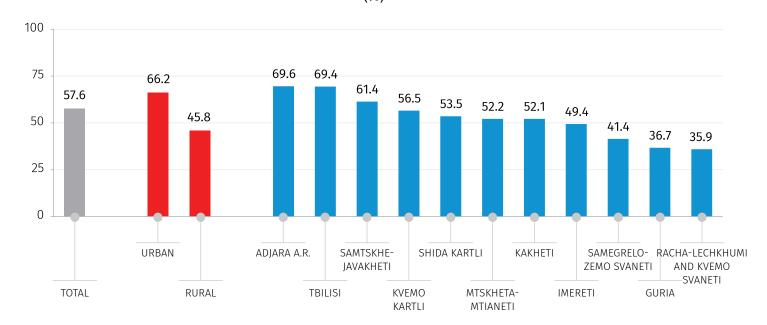
The chart below presents the share of households with computer access by type of settlement and regions.



02.09.2024

CHART Nº7

SHARE OF HOUSEHOLDS WITH COMPUTER ACCESS, 2024 (%)



Among the population aged 6 years and older, 49.8 percent have used a computer in the last 3 months. The indicator varies by type of settlement, with 57.5 percent in urban and 37.2 percent in rural areas. By gender, the indicator is 48.2 percent for women and 51.5 percent for men. Among age groups, the highest share of computer users is found in the 6-14 age group, at 85.2 percent.

The chart below presents the share of the population who used computer within the last 3 months.

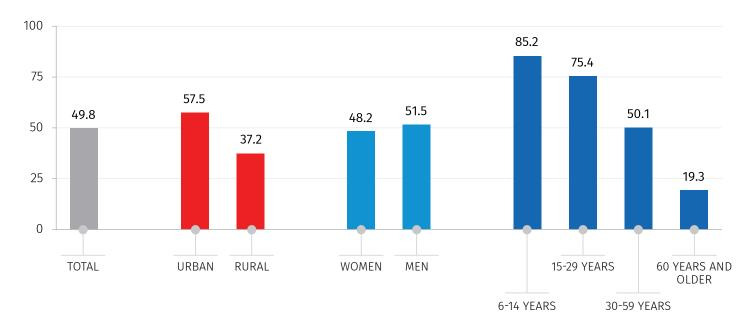


02.09.2024

CHART Nº8

SHARE OF THE POPULATION AGED 6 YEARS AND OLDER WHO USED COMPUTER WITHIN THE LAST 3 MONTHS, 2024

(%)



Among the population aged 15 years and older who used computer within the last 3 months, 72.9 percent use a computer every day or almost every day, 17.9 percent use it at least once a week and 9.2 percent use more rarely (less than once a week).

The chart below presents the distribution of the population aged 15 years and older, who used computer within the last 3 months, by the frequency of computer use.

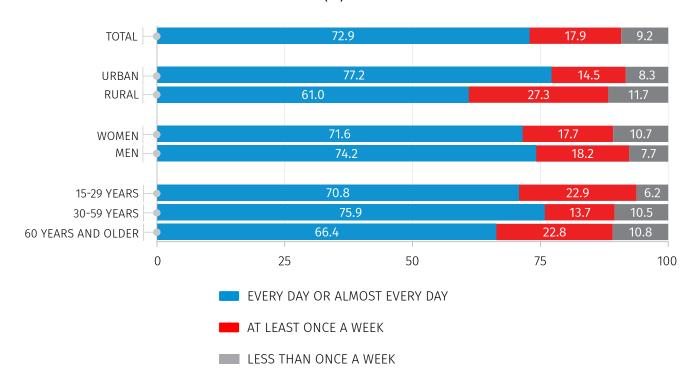


02.09.2024

CHART №9

DISTRIBUTION OF THE POPULATION AGED 15 YEARS AND OLDER BY THE FREQUENCY OF COMPUTER USE, 2024

(%)



According to the survey results, 90.8 percent of the population aged 6 years and older own a mobile phone, an increase of 1.0 percentage points from the previous year. This indicator increased by 0.7 percentage points in urban and by 1.4 percentage points in rural areas, reaching 93.4 percent and 86.6 percent, respectively.

The chart below presents the share of population aged 6 years and older, who own a mobile phone.

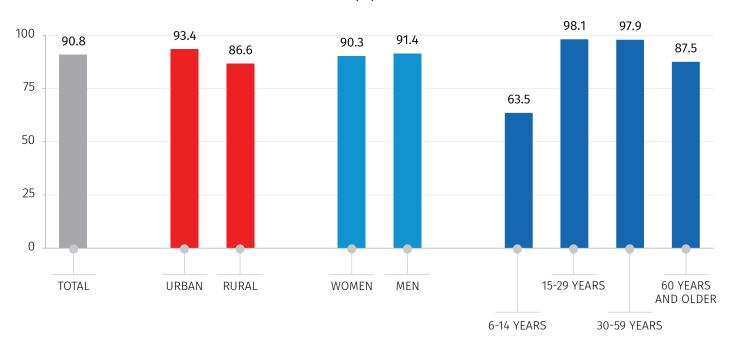


02.09.2024

CHART №10

SHARE OF THE POPULATION AGED 6 YEARS AND OLDER WHO OWN A MOBILE PHONE, 2024

(%)



NOTES:

- Data was collected in June 2024;
- The discrepancy between the totals and the sum in some cases can be explained by using rounded data.

CONTACT PERSONS:

Vasil Tsakadze, Tel: 2 36 72 10 (600), E-mail: vtsakadze@geostat.ge

Mariam Kavelashvili, Tel: 2 36 72 10 (020), E-mail: mkavelashvili@geostat.ge

